

Digital Radio UK Progress

Ian O'Neill OBE
Head of Radio; Head of Television
Department for Culture, Media Sport
World DAB Congress – November 2017

UK DAB Radio Coverage

By DSO 99.1%

Complete 97.5%

BBC National

SFN 2012 94% BBC final stage – to be determined with Government under new BBC Charter agreed in 2016

Complete 91.5%

D1

SFN 2012 89% Launched April 2016 D2

SFN 75% Launched March 2016 Further enhancements – committed (Step 2) or agreed – also supporting coverage from small scale

Local DAB Expansion Complete - c91.5%

Local DAB Network

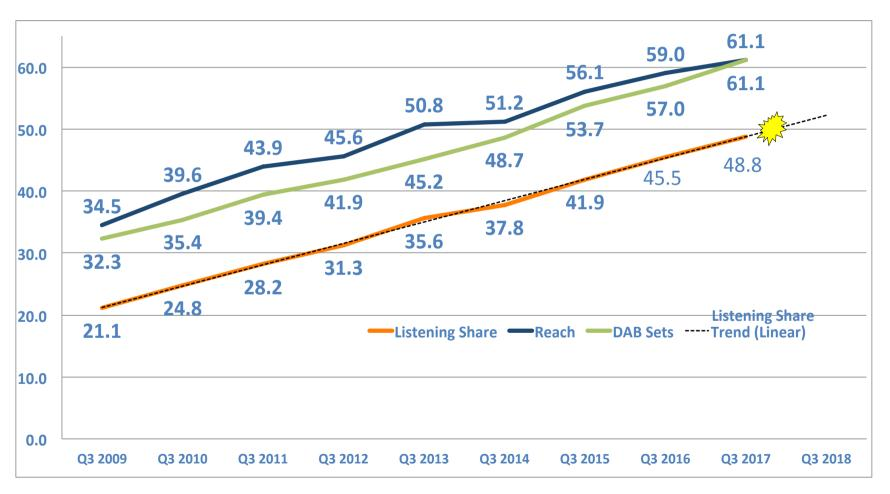
58 separate SFNs (3 in London) 65% in 2012

Crystal Palace
Photographed by David Neale
The Transmission Gallery - tx.mb21.co.uk/gallery

Digital Radio reach/share of UK radio listening

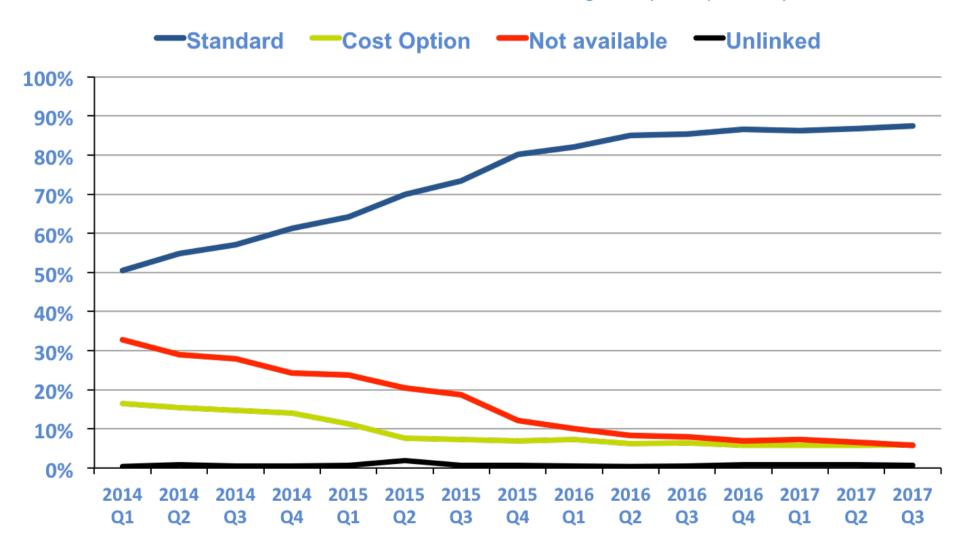
Q3 figures Source: RAJAR

DCMS projections of future trends



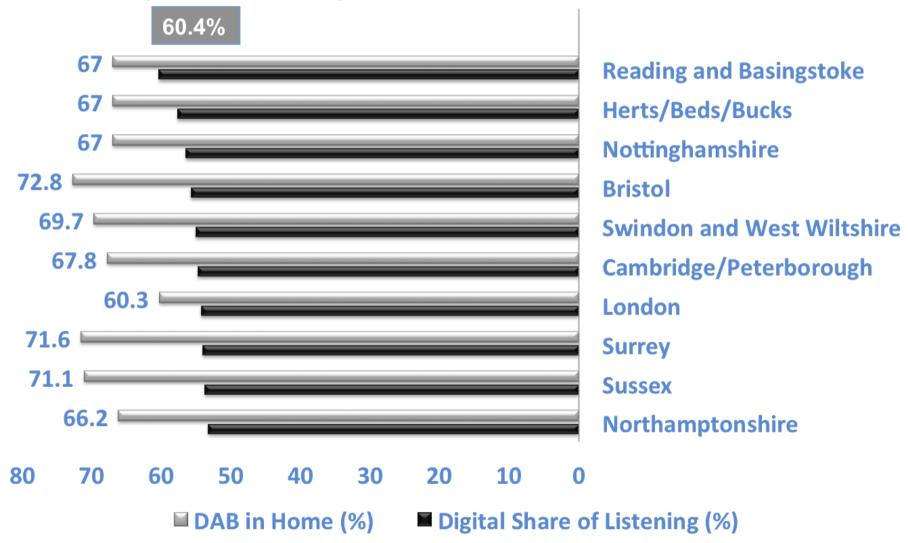
Digital Radio Availability. New Cars 2014-

Source - UK MVRS - CAP HPI - SMMT -0 Q3 2017 figures (to Sept 2017)



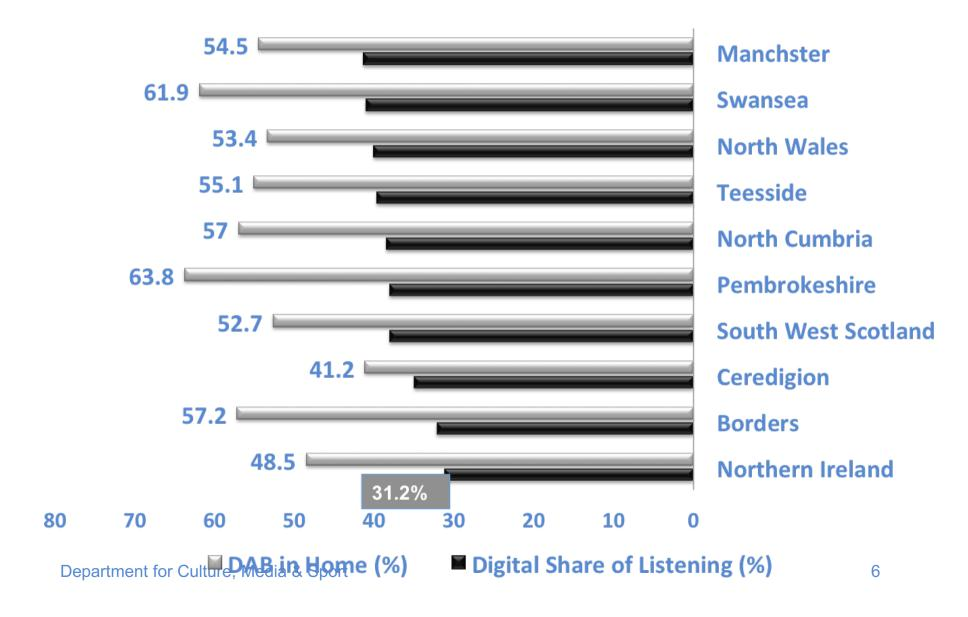
DAB Take up and Share – Top 10 Areas

RAJAR Q3 – by Share of Listening



DAB Take up and Share – Bottom 10 Areas

RAJAR Q3 – by Share of Listening



Digital Radio Sales – Annual Sales 2012 – date

Source - (GFK) - Digital Radio defined as all radios with DAB and/or Internet Radio capability.

